

Appendix A: Public Education & Outreach

A1: Northport Harbor Water Quality Action Matrix	A2
A2a: Audubon Health Lawn Guide	A5
A2b: Auto Repairs Spanish Language	A7
A2c: EPA Coastal Watershed Guide	A8
A2d: EPA Household Hazardous Waste Guide	A10
A2e: EPA Marine Debris Guide	A12
A2f: EPA Clean Water Bookmark	A14
A2g: EPA Fish Habitat Protection Guide	A15
A2h: EPA Septic System Care Guide	A16
A2i: EPA Stormwater Crossword Challenge	A17
A3: Huntington Waterways "Pump Out Facility" Guide	A18
A4: Huntington "Pink Flag" Program	A20

Appendix B: Public Involvement & Participation

B1:	STOP	Program	B ²

Group	Goals/Action Items	Steps Needed/Process	Timeline (Cost)	Action Status
Α	Municipal Coordination & Actions			
A.1	Goal: Develop Uniform Legal/Policy Standards for Addressing Non-Permitted Discharges into Coastal Waters			
A.1a	Action Item: Town and Villages will develop and enact Inter- Municipal Agreements (IMAs).	IMA signed September 2014 forming Northport Harbor Water Quality Inter- Municipal Council (IMC).	2014	★ Complete
A.1b	Action Item: Towns and Villages will develop and enact uniform codes (i.e. Mandate capping of existing outfalls and create notice of violations [NOV] using uniform language for all municipalities.)	To be considered by Northport Harbor Water Quality IMC.	12 – 24 months	☆ In Progress
A.1c	Action Item: Establish uniform rules and regulations to correct illegal discharges/outfalls (e.g., redirection to dry wells, rain barrels, rain gardens, bio-swales.)	To be considered by Northport Harbor Water Quality IMC.	12 – 24 months	☆ In Progress
A.2	Goal: Establish Education/Outreach Materials			
A.2a	Action Item: Towns, villages, organizations will develop/distribute educational materials for homeowners on stormwater runoff control and septic systems maintenance.	Town of Huntington placed literature at local libraries and ordered 1,000 educational placemats for local restaurants.	Ongoing	★ Up to Date
A.2b	Action Item: Establish NHWQPC webpage on Town website.	Town of Huntington developing webpage.	Launch Winter 2015	☆ In Progress
A.2c	Action Item: Branding	Establish branding sub-committee to explore logo/tagline.		☆ In Progress
A.2d	Action Item: Public Educational Forum	Dr. Gobler, Stony Brook University, with CCE and TOH Maritime Services will schedule a series of public educational seminars in Town Hall.	Ongoing Next Event - Spring 2015	★ Up to Date

Group	Goals/Action Items <u>H</u> untington; <u>N</u> orthport; All Municipal <u>P</u> artners	Steps Needed/Process	Timeline (Cost)	Action Status
В	Infrastructure Upgrades			
B. <u>H</u> 1	Goal: Study & Analysis			
B. <u>H</u> 1a	Action Item: Evaluate Cornell Cooperative Extension's DNA analysis report	Study will assist in identifying and isolating coliform sources.	(\$50,000 in grant funding to TOH)	★ Complete
B. <u>H</u> 1b	Action Item: Map Outfalls and watershed topographies	Town model in GIS system using Cornell Cooperative and TOH data.	2014	★ Complete

A-2 August 19, 2016

Group	Goals/Action Items <u>H</u> untington; <u>N</u> orthport; All Municipal <u>P</u> artners	Steps Needed/Process	Timeline (Cost)	Action Status
В	Infrastructure Upgrades (continued)			
B. <u>N</u> 1	Goal: Waste Collection System Upgrades			
B.N1a	Action Item: Upgrade waste collection system. Repair and engineering of sewer pipe of the two exposed at low tide	DEC site inspection occurred. Northport will review feasibility with DEC and consultant.	Spring 2015	☆ In Progress
B. <u>N</u> 1b	Action Item: Conduct video survey of Centerport Harbor Circle sewer lines	TOH agreed to assist Northport with this survey.		★ Complete
B. <u>N</u> 1c	Action Item: Conduct dye-testing for Town of Huntington in the Centerport Sewer District	Testing in CSD.		★ Complete
B. <u>N</u> 1d	Action Item: Conduct dye testing for Village of Northport	Testing in NSD		★ Complete
B. <u>N</u> 2	Goal: Northport Sewage Treatment Upgrades			
B. <u>N</u> 2a	Action Item: Upgrade Northport STP for Nitrogen removal to meet 2014 standards.	Northport STP Nitrogen standards	(\$9-million)	★ Complete
B. <u>N</u> 2b	Item: Pipeline Re-lining & Manhole Rehabilitation	Northport collection system upgrades	Fall 2014	★ Complete
B. <u>P</u> 1	Goal: Dredging Navigation Channels			
B. <u>P</u> 1a	Action Item: Northport Harbor Navigation Channel & Duck Island Harbor Dredging	Work with SC & Army Corps to establish a long-term maintenance dredge program.	TOH meets with County, State, Federal agency officials, Nov 2014.	☆ In Progress
B. <u>P</u> 1b	Action Item: Centerport Harbor Dredging	Legislator Spencer secured funding.	Nov/Dec 2014	★ Complete
B. <u>P</u> 2	Goal: Stormwater Runoff Mitigation			
B. <u>P</u> 2a	Action Item: Install Fab-Co storm-pod retrofit catch basin inserts at the Centerport Yacht Club access road (Beach Plum Drive).	Town Board Resolution approval for drainage improvements (Apr 2011); Installation (Jun 2011).	Ongoing	☆ In Progress
B. <u>P</u> 2b	Action Item: Install Fabco rectangular stormwater drain inserts at eight to ten additional locations, including Valley Grove Beach in Eaton's Neck.	Highway Superintendent agrees to use surplus Suffolk County filtration devices on a trial basis.	County devices do not fit TOH storm sewers.	O On Hold
B. <u>P</u> 3	Goal: Habitat Restoration			
В. <u>Р</u> 3а	Action Item: Repair/Restore Coastal Habitats	Eel grass restoration pilot program.		★ Complete
B. <u>P</u> 3b	Action Item: Bio-Filtration & Shoreline Stabilization	Northport received grant funding for ribbed- mussel water filtration trial.	Spring 2015 (DEC approved pending final location.)	☆ In Progress
B. <u>P</u> 3c	Action Item: Reseed or restock shellfish and oyster beds	Town of Huntington FLUPSY shellfish reseeding program.	On Going	★ Up to Date

A-3 August 19, 2016

Group	Goals/Action Items <u>H</u> untington; SUNY <u>S</u> tony Brook; Army Corps of <u>E</u> ngineers	Steps Needed/Process	Timeline (Cost)	Action Status
С	Modeling (Guidance on Future Actions)			
C. <u>H</u> 1	Goal: Understand Watershed Topography			
C. <u>H</u> 1a	Action Item: Develop a GIS topical map of stormwater runoff to identify pollution sources.	Town will use fly-over data to model shoreline topography in GIS.	2014	☆ In Progress
C. <u>S</u> 1	Goal: Continue Red Tide Monitoring			
C. <u>S</u> 1a	Action Item: Continue Red Tide monitoring.	Seek grant funding.	NOAA (\$50,000)	☆ In Progress
C. <u>S</u> 1b	Action Item: Create a Hydrodynamic model of Northport Harbor to understand how dredging will impact tidal flow and circulation.	Hydrodynamic modeling	(\$30,000 Est.)	Unfunded
C. <u>S</u> 1c	Action Item: A red tide cyst survey with high level, 3 D spatial resolutions to determine density and distribution of red tide cysts.	Red Tide Cyst Survey	(\$30,000 Est.)	Unfunded
C. <u>S</u> 1d	Action Item: Create nutrient budget of nitrogen/pollutants that maps and quantifies sources and amounts entering the Northport Harbor.	NHWQPC Top Priority Project***	(\$50,000 Est.)	● Unfunded
C. <u>S</u> 1e	Action Item: Assessment of pathogenic bacteria.	Bacteria Assessment	(\$25,000 Est.)	Unfunded
C. <u>E</u> 1	Goal: Stormwater Control			
C. <u>E</u> 1a	Action Item: Study, design, draw specifications for potential solutions to flooding on Main Street.	Northport working w/ Senator Schumer & Army Corps.	(\$450,000 Est.)	Unfunded
C. <u>E</u> 1b	Action Item: Huntington & Northport operate under separate MS4 permits. Town and Village will attempt to work together on upcoming MS4 Pollutant Load Reduction submissions.	U.S. EPA completed audit of TOH MS4 permits. (Fall 2014).	On Going	☆ In Progress

A-4 August 19, 2016



Are YOU a responsible user?

Answer honestly and find out:

- Do pests even exist?
- Do you try non-toxic solutions first?
- Do you use the least amount of the correct product?
- Do you read and follow all label instructions:
- Do you protect yourself, family, neighbors, and pets?
- Do you understand the dangers to pregnant women and young children?
- Do you understand the connection between applying pesticides and contaminating air, soil or water?
- Do you know where to dispose of unused pesticides safely?
- Do you know the signs of pesticide poisoning?
- Do you know when and where others use pesticides?

Learn more about pesticides

- "The Audubon Guide To Home Pesticides" (www.audubon.org/bird/pesticides/index.html)
- The "Citizen's Guide to Pest Control and Pesticide Safety", EPA Office of Pesticide Programs, 1200 Pennsylvania Avenue NW, Mailbox 7506c, Washington DC 20460, call 703-305-5017 (www.epa.gov/pesticides)
- National Coalition Against Misuse of Pesticides (www.beyondpesticides.org/)
- The Extension Toxicology Network is science based pesticide information written for the non-expert. (www.ace.orst.edu/info/extoxnet)
- The National Pesticides Telecommunications Network, call 800-858-7378 for information, safety practices and incident investigation. (ace.orst.edu/info/nptn/index.html)

It's unbelievable that...

67 million lbs. of synthetic pesticides are applied annually to home lawns; add school and golf turf and the amount rises to 73 million lbs. That equals .26 pounds of pesticide for every man, woman and child in the U.S. or 8 pounds per acre. That is three times more pesticide than farmers use.

- 5 billion pounds of pesticides are applied annually worldwide, 20% of them in the United States.
- 672 million birds are exposed annually; 67 million birds die. This is a conservative estimate.

50 pesticide active ingredients currently used in the U.S. have caused documented bird kills.

The EPA registers 890 active ingredients as pesticides, but this does not mean that they are safe or that they were tested in combinations.

103,046 cases of human pesticide exposure were reported in U.S. certified regional poison control centers in 1998. But these centers serve less than half the population and many cases are not reported since symptoms mimic flu.

Learn more about how to reduce the use of pesticides, find alternatives, and create a healthy backyard

- Pesticide and garden tips (www.birdsource.org/GBBC/spring/garden.html)
- The Environmental Protection Agency's Biopesticides site (www.epa.gov/pesticides/biopesticides)
- Backyard Conservation 1-888-LANDCARE (www.nhq.nrcs.usda.gov/CCS/Backyard.html)
- Landscaping with native plants (www.epa.gov/greenacres)
- Native plants and gardening links (plants.usda.gov/plants/links.html)
- Native plant societies by region (www.nanps.org/associations/frame.shtml)

Hang this chart near your garden supplies as a reminder to make kinder choices.

Audubon Guide for a Healthy Yard and Beyond

More Native Plants! Less Lawn!

10 Commandments for a Healthy Yard

Think, plan and plant around the 10 Commandments. Choosing strong native trees, shrubs, and grasses is your best defense against pests and weeds. Test your soil before planting.

Adjust nutrients and pH accordingly. Post a sign designating your property a Wildlife Sanctuary.

Go Organic

- Just say NO or limit exposure to toxic chemicals.
- Nourish with "brown gold" (compost), slow release organic rock fertilizers or limestone.

Make Your Turf Tough

- Use grass varieties developed for your area.
- Use sharp blades to mow 3 to 4 inches high. Short clippings decompose fast to add nitrogen instead of thatch.
- Water deeply only when needed and aerate for dense, deep roots.

Go Native!

- Native plants mean less care, less time, less expense.
- The more native plants in your yard, the more healthy habitats for birds and other wildlife.
- Challenge—REDUCE LAWN AREA by 25% this season.

Know Your Enemies

- Get a field guide to identify insects.
- Match control to pest.
- Use control only if a high number of insects exist.
- Learn life cycles so that you do not treat unnecessarily.

Treat Only When Necessary

- Use nontoxic methods first.
- Pick off and dispose of insects, vacuum, prune out infestations, or hose off garden plants.

Pick Your Pesticides

- Not all chemicals are created equal.
- "Shotgun" killers harm beneficial insects.
- Ask your lawn-care service to list pesticides used.
- Look for EPA toxicity ratings: caution (least toxic), warning, poison (most toxic).

Use Biological Controls or Biopesticides

- Most have very little environmental impact.
- Most decompose quickly and affect only the target pest.

What is the Stuff on Your Shelves?

Be safe. DO AN INVENTORY NOW, before you tackle pests and weeds in your yard! Pesticides create risks for birds and other wildlife. Your CHILDREN AND PETS are exposed similarly. The more commonly used pesticides listed below carry the EPA toxicity rating of caution or warning. Why risk pesticide exposure when you can try safer alternatives?

INSECTICIDES cause death by acting on the nervous system of insects. But they also poison birds, fish, and beneficial insects. Residues are left in soil, grass, air, water, and on fruits and vegetables.

ACTIVE INGREDIENT	PRODUCT and USES	ALTERNATIVES
Acephate	Orthene for aphids, leafminers, caterpillars, sawflies, thrips	Mail order lacewings and ladybugs for aphids. Hose down plants. Use insecticidal soaps, superior or summer oils, or yellow sticky traps.
Bendiocarb	Ficam for mosquitoes, flies, fleas, ants, cockroaches, ticks, silverfish, snails, slugs, wasps	Use pyrethrum for flying insects, boric acid for fleas and cockroaches, parasitic nematodes for fleas, ground level plates with beer, or lettuce leaves picked up in the heat of the day for snails and slugs.
*Chlorpyrifos	Dursban, Dragon, Otho-Klor for ants, crickets armyworms, ticks, mites, chinch bugs, roaches, Ileas, earwigs, cutworms, grasshoppers, millipedes, sowbugs, white grubs, turf weevils	Use bait stations with diflubenzuron (Siren Termite Bait) or hexaflumeron (Sentricom) for termites, bifenazate (Floramite) for spider mites, milky spore disease for Japanese beetle grubs, Beauvaria bassiana fungus for cinch bugs, parasitic nematodes for grubs, beetles and grasshoppers.
*Diazinon	Bonide Soil Granules, Knox- Out, Real-Kill for aphids, bagworms, carpenter ants, lacebugs, scale, whiteflies,	See Chlorpyrifos above. Use insecticidal soap for aphids, whiteflies, and mealybugs.

* Products being phased-out and eventually eliminated

Dimethoate

fire ants, grubs, cockroaches,

Cygon for caterpillars, mites,

aphids, thrips, plant hoppers and whiteflies Use superior or summer

thrips, and whiteflies. Use

Bacillus thuringiensis (Bt) on caterpillars (can kill

beneficial insects) and

pyrethrum for insects.

oils for mites, aphids,

RODENTICDES kill rats and mice by hindering blood clotting so that internal bleeding leads to death over several days. Brodifacoum can last more than four months and is toxic to wildlife.

ACTIVE INGREDIENT	PRODUCT and USES	ALTERNATIVES
Brodifacoum	d-CON, Talon-G for rats and mice	Rodent proof your house. Place cotton over peanut butter on traps.

HERBICIDES such as 2.4-D kill broadleaf plants. Contested studies have linked 2.4-D to cancer. It is moderately toxic to birds and highly toxic to fish and aquatic plants. GLYPHOSATE causes cell death in virtually any plant. Use carefully since toxicity varies depending on formulation and exposure.

ACTIVE INGREDIENT	PRODUCT and USES	ALTERNATIVES
Glyphosate	Roundup for killing virtually anything green	Use better mowing techniques, mulching, hand weeding
2,4-D	Scotts Turf Builder Plus 2, Weed-B-Gone for control of many broadleaf weeds	Maintain a healthy lawn by using grasses developed for your area, hand weeding, dethatching, aerating. Add native plants and reduce lawn.

Copyright, 2001 National Audubon Society. For reprints, e-mail brncglaughlin@audubon.org or fax a request to 215-297-9554. To join Audubon call 800-274-4201.

Follow Directions and Protect Yourself

- Read labels before you buy or use a product.
- Always wear protective clothing while mixing and applying.
- Never use more than recommended. Remember— LESS IS BEST for survival of beneficial insects!
- Do not apply pesticides in windy conditions, near water sources, people, pets or wildlife habitat.
- Learn signs of pesticide poisoning.

Respect Your Neighbor's "Right to Know"

- Notify your neighbor before using pesticides that could drift, remain active on lawn areas, or settle in water.
 Children and pets are easily exposed and can take residues into homes.
- Ask neighbors and lawn services to do the same.
- Contact local municipalities to learn what, where, and when chemicals are used.
- Ask decision makers to consider safer alternatives.

Teach Tolerance and Be Tolerant

- Create natural yards with a variety of pests, predators, weeds, wildlife and native plant species.
- Plant bird and wildlife habitat.
- Enjoy controlled untidiness, not time-consuming lawn maintenance.
- Show by doing.
- Encourage neighbors to build continuous habitat from yard to yard.

Important Phone Numbers:

Cooperative Extension for safe disposal sites:

Poison Control Center:

Wildlife Rehabilitator:

Native plant retailer:



Supervisión de la Precipitación Pluvial

Un Repaso para las Recicladoras



Usted trabaja en la industria de reciclaje NO. de América:

>> El Reciclamiento De Autos <<

La mayoría de las desmanteladoras de autos no se ven a si mismas como ambientalistas, pero la industria desmanteladora de autos es muy importante para el medio ambiente.

¿Sabía usted que el autómovil es el producto reciclado número uno de América? Más del 75% de los materiales de los carros son reciclados. Los vehículos reciclados generan más de 12 millones de toneladas de acero reciclado, ahorrando suficiente energía para proporcionar electricidad a mas de 18 millones de hogares durante todo un año. Su trabajo realmente hace la diferencia para el medio ambiente.

Por otro lado, si usted no toma el cuidado necesario en el manejo de los carros y camionetas para desmantelar, puede causar un daño al medio ambiente. Afortunadamente, existen medidas de sentido común que usted puede utilizar para proteger al medio ambiente y a la empresa donde trabaja.

¿Cómo pueden dañar al medio ambiente sus labores de desmantelamiento de los vehículos?

Cuando llueve o cae nieve, el agua que fluye puede acarrear aceites, anticongelante y metales provenientes de sus instalaciones. Estos materiales pueden terminar en los arroyos, ríos, lagos, y bahías, aniquilando la vida acuática y contaminando gravemente los mantos acuíferos de la zona donde la gente nada, pesca y pasea en bote.

Puede resultar difícil ver la relación entre lo que pasa en sus instalaciones y el efecto en el medio ambiente. Pero el escurrimiento contaminado es real. Cuando se halla contaminado por aceite, anticongelante,



¿Qué puede hacer USTED?

Usted puede seguir estas prácticas de sentido común para hacer su parte en cuanto a prevenir la contaminación de la precipitación pluvial. Es sólo cuestión de cambiar algunos hábitos y actuar responsablemente todo el tiempo August 19, 2016

Huntington SWMP

What Can You Do?

You can do several things to help protect your watershed and coastal waters-

Appendix A A2c: EPA Coastal Watershed Guilde

- Take responsibility for your ourn backyard through sensible lawn care, waste disposal, and resource conservation. Use pesticides and fertilizers spanngly and correctly. Compost organic waste.
- Practice good housekeeping by properly disposing of toxic substances like paint and paint thinners, automotive fluids, and cleaning products.
 Participate in "amnesty days" or take toxic wastes to appropriate collection sites.
- Curb your dog and properly dispose of pet waste. Do not leave it on the ground or throw it down a storm drain, (Your neighbors will appreciate this, too!)
- Maintain your septic tank if you have one, frequent pumping, proper drain field maintenance, and careful waste disposal will prolong the life of your system and prevent discharge of untreated sewage to ground and surface waters.
- Pick up litter when you see it and properly dispose of your own trash.
- Properly maintain your boat, use pumpout facilities, and operate your boat in a responsible manner to avoid shoreline erosion.
 Follow all signage to avoid harming sensitive aquatic environments.
- Get muolued in volunteer clean-up, monitoring, and environmental protection efforts, Possibilities range from helping with mailings and phone campaigns to stenciling storm drains and participating in boach and stream cleanups.





For additional information...

Please call EPA's Oceans and Coastal Protection Division at (202) 260-1952. Visit FPA's watershed and coastal web sites at

http://www.epa.gov/OWOW

or the National Estuary Program web site at

http://www.epa.gov/OWOW/estuaries/nep.html



United States Environmental Protection Agency Office of Water (4504F) EPA 842-F-98-006 April 1998



Your Coastal Watershed

A watershed is an area in which water, sediments, and dissolved material drain to a common outlet, such as a river, lake, bay or ocean. hat Is a Watershed?

A watershed is a geographic area in which all sources of water, including lakes, rivers, estuaries, wetlands, and streams: as well as ground water, drain to a common surface water body. Because all watersheds are defined by natural hydrology and ultimately drain to coastal waters, they are good focal points for managing coastal resources.



Parts of the Coastal Watershed

The coastal watershed has several parts, it starts up at the beginning headwaters of the streams and rivers that ultimately drain down to the coastal areas. Headwaters often include wetlands, and wetlands often are adjacent to the flowing waters of rivers or streams. As the streams and rivers flow to coastal waters, they are influenced by many land and water uses. They pass through upland areas used for a variety of purposes such as farming, housing, businesses, recreation, and conservation. Upon reaching the coastal areas, the rivers empty into estuaries, which provide a unique habitat for a diverse group of organisms. Among other habitat functions, rivers and estuaries provide breeding and feeding grounds for a variety of aquatic and terrestrial animals. Nearshore waters, the areas directly offshore from the beach, are part of the coastal watershed because they are influenced by the activities going on along the shoreline and by pollutants coming from the land. Farther offshore are coral reefs (in tropical areas) and other offshore habitats that are part of the coastal watershed as well.



How Does the Watershed Influence Marine Resources?

Since a watershed is made up of several components that are all part of the "big watershed picture," it is important to remember that what happens on the land can affect the water. For example, if a river or stream flows through an agricultural area, it can pick up fertilizer, manure, and pesticides from farming operations that run off the land after a rainstorm. As it passes urbanized and suburbanized areas, it might gather fertilizers that wash off lawns, untreated sewage from failing sentic tanks, wastewater discharges from industrial facilities, sediment from construction sites, and runoff from impervious surfaces like parking lots. Upon reaching the coast, the stream or river can be affected by commercial and recreational boating, discharges from industrial and municipal facilities, and recreational activities on beaches. All of these areas-agricultural. suburban, urban, and coastal-can have an impact on marine resources.



Some Pollution Impacts on the Coastal Watershed



Soil (loose dirt) from construction sites, farms, and areas where dirt is exposed can wash off into streams and rivers when it rains and flow to lakes, estuaries, and oceans. The result can be muddy waters that smother organisms living on the bottom, decrease the amount of light reaching the sea grass beds, and clog fish gills. Some kinds of pollutants can bind to sediment and flow with it to coastal waters.

Excess nutrients can also wash off the land when it rains and end up in coastal waters. Sources of excess nutrients include lawn fertilizers, pet and farm animal waste, decaying plant material, failing septic tanks, atmospheric deposition, and inefficient sewage treatment

plants. The loss of wetlands in many watersheds has reduced the ability of nature to process these nutrients before they enter rivers, streams, and ultimately estuaries. These nutrients can cause an excessive amount of algae (microscopic plants) to grow in the water, blocking the light reaching sea grass. When the algae die off, the decaying process uses up the oxygen in the water, leaving little, if any, for fish and other aquatic organisms. In addition, some of these algae and related organisms (including Pfiesteria piscicida)

release toxins that can kill fish or shellfish, and can be harmful or even fatal, to humans.

Toxic substances, such as pesticides from lawns, gardens, and farms, and lead, oils, and greases deposited on roads from cars and trucks, can all run off the land with rainfall and snowmelt. Industrial plants and municipal wastewater treatment plants can also contribute to the amount of toxic substances entering streams and rivers and ultimately lakes, estuaries, and coastal waters. Fish kills and loss of the recreational uses of an area can occur.

Pathogens are microscopic organisms like bacteria and viruses.
They come from untreated or poorly treated sewage, pet and farm animal waste, and improperly handled medical waste. Pathogens in the water in unsafe amounts result in beach closures, shellfish bed closures, fish kills, and human health problems.



EPA has invested considerable effort in

that hinder watershed approaches and

in developing useful watershed tools

and services.

streamlining program requirements

Activities in the watershed can adversely affect a variety of resources. (Specific impacts on each of these resources are discussed in the referenced factsheets.)

Beaches—Overloading of pollutants such as sewage and debris can result in beach closings. (EPA 842-F-98-010)

Bays and estuaries —Pollutants in and structural alterations to bays and estuaries can lead to loss of breeding and feeding grounds of fish, other aquatic animals, and birds, as well as loss of recreational areas. (FPA 842-F-98-009)

Nearshore waters—Along with bays and estuaries, nearshore waters are collection places for pollutants that flow from the watershed. (EPA 842-F-98-007)

Coral reefs and other offshore areas—Marine debris and pollutants such as nutrients and pesticides can flow offshore and affect coral reefs and other offshore habitats. (EPA 842-F-98-008) POLLUTED AREA
Environmental Management

It is important to think of the watershed as a whole system that is tied together. What happens in one part of the watershed can affect another part, sometimes hundreds of miles away.

What Is EPA Doing to Protect Coastal Watersheds?

As one of the primary federal agencies with responsibility for protecting and restoring the nation's waters, the U.S. Environmental Protection Agency (EPA) has the opportunity to advance watershed protection. In recent years, EPA has invested considerable effort in

streamlining program requirements that hinder watershed approaches and in developing useful watershed tools and services. For example, EPA has:

- Increased efforts to assist states in assessing the quality of their watersheds through a variety of programs.
- Applied watershed planning tools to the wetland permitting process to identify areas that are suitable or unsuitable for development.
- Provided financial assistance to states, territories, and tribes to promote watershed planning and management.
- Developed the "Surf Your Watershed" web site, which provides watershed-specific information to the public through the Internet and has increased public awareness of watersheds.
- Implemented the National Estuary Program to protect specific coastal watersheds and foster citizen and local government involvement in coastal watershed protection.

EPA also works with state, local, and community organizations to help them initiate grassroots efforts for protecting watersheds. The Celling in Step—A Pathway to Effective Outreach in Your Watershed, program provides training to community organizations interested in learning how to communicate the watershed protection message. EPA recognizes that even though federal and state agencies can provide guidance and assistance, watershed protection must be implemented at the local and watershed levels.



A-9 August 19, 2016

Household Hazardous Waste Collection Days

uring the 1980s, many communities started special collection days or permanent collection sites for handling household hazardous waste. On collection days, qualified professionals collect hazardous wastes at a central location to ensure safe waste disposal. Over 3,000 collection programs have been undertaken in the United States. Check with the local chamber of commerce, county, or state environmental or solid waste agency to see if there is a household hazardous waste collection program in your area.



Copies of publications can be ordered from the RCRA Hotline by calling 1-800-424-9346, or for the hearing impaired, TDD

BUIS GOVERNMENT PRINTING OFFICE: 1996-0-721-471

800-553-7672. In Washington, D.C., call 703-412-9810, or TDD 703-412-3323.

Office of Solid Waste **Environmental Protection Agency**

EPA

Solid Waste and Emergency Response (OS 305) **≎EPA** Household Hazardous Waste Steps to Safe Management



Additional Information

wide assortment of information about the safe disposal and management of household waste is available on the Internet at http://www.epa.gov/epaoswer.

What Is Household Hazardous Waste?

Some jobs around the home may require the use of products containing hazardous components. Such products may include certain paints, cleaners, stains and varnishes, car batteries, motor oil, and pesticides. The used or leftover contents of such consumer products are known as "household hazardous waste."

Americans generate 1.6 million tons of household hazardous waste per year. The average home can accumulate as much as 100 pounds of household hazardous waste in the basement and garage and in storage closets. When improperly disposed of, household hazardous waste can create a potential risk to people and the environment. This pamphlet describes steps that people can take to reduce the amount of household hazardous waste they generate and to ensure that those wastes are safely stored, handled, and disposed of.

What Are the Dangers of Improper Disposal?

ousehold hazardous wastes are sometimes disposed of improperly by individuals pouring wastes down the drain, on the ground, into storm sewers, or putting them out with the trash. The dangers of such disposal methods may not be immediately obvious, but certain types of household hazardous waste have the potential to cause physical injury to sanitation workers; contaminate septic tanks or wastewater treatment systems if poured down drains or toilets; and present hazards to children and pets if left around the house.

While households do not have to separate household hazardous waste from trash under federal law, some states have special requirements. Call local or state solid waste officials to learn what requirements apply to households or small businesses in your area.

Move to Reduce and Recycle

ne way to reduce the potential concerns associated with household hazardous waste is to take actions that use nonhazardous or less hazardous components to accomplish the task at hand. Individuals can do this by reducing the amount and/or toxicity of the products they choose. This can include learning about the toxicity of products and about appropriate alternatives to household items containing hazardous substances. If you need to use products with hazardous components, use only the amount needed. Leftover materials can be shared with neighbors or donated to a business, charity, or government agency, or given to a household hazardous waste collection program. Excess pesticide might be offered to a greenhouse or garden center, for example, and theater groups often MOVER

need surplus paint.

Some communities

have even organized

waste exchanges where household hazardous waste can be swapped or given away.

Recycling is an economical and environmentally sound way to handle some types of household hazardous waste, such as used automobile batteries and oil. Auto parts stores and service stations frequently accept used automobile batteries, and 80 percent of these batteries are currently recycled. Many states are drafting legislation requiring used oil recycling. In addition, hundreds of local governments working with civic organizations and private firms have implemented successful used oil recycling programs. Many service stations have begun collecting used oil

as a service to their customers. Check with local solid waste officials to find out if a used oil recycling program is operating in your area.

Safe Management Methods

Because of the potential risks associated with household hazardous wastes, it is important that people always use, store, and dispose of materials containing hazardous substances safely:

 Use and store products containing hazardous substances carefully to prevent any accidents at home. Never store hazardous products in food containers. Keep products containing hazardous materials in their original containers and never

remove the labels. Corroding containers, however, should be repackaged and clearly labeled. This will prevent accidental ingestion and also can help protect sanitation workers.

- When leftovers remain, never mix household hazardous waste with other products. Incompatibles may react, ignite, or explode; contaminated household hazardous waste may become unrecyclable.
- Follow any instructions for disposal and use provided on the label.
- Take household hazardous waste to a local collection program, if available.

August 19, 2016



MARINE DEBRIS



Reducing marine debris means reducing the amount of waste generated on land and at sea, and disposing of it properly.

Volunteer coastal cleanups and public education efforts can help reduce the amount of debris in our waterways and coastlines.

In 2004, over 158,000 people across the U.S. participated in beach cleanups. These cleanup efforts removed almost four million pounds of debris from more than 8,000 miles of coasts, shorelines, and underwater sites.

Recycling and proper disposal can significantly reduce the amounts of marine debris reaching oceans and coastal waters.

A great deal more can be done. You can be part of the solution.

Marine debris is a problem along shorelines, and in coastal waters, estuaries, and oceans throughout the world. Marine debris is any man-made, solid material that enters our waterways either directly or indirectly. Marine debris enters our oceans and coasts from a number of land- and ocean-based sources. More people move near our Nation's coasts each year, and the production of trash and the potential for marine debris continues to increase. We need to better control the disposal of trash and other wastes, or we will continue to find marine debris in our rivers, streams, and oceans.

WHAT IS MARINE DEBRIS?

- Marine debris is trash and other solid material that enter oceans and coastal waters and often end up on our beaches. It is also known as litter.
- Common types of marine debris include plastic bags, bottles and cans, cigarette filters, bottle caps, and lids.

WHERE DOES MARINE DEBRIS COME FROM?

- When trash is not recycled or properly thrown away on land, it can become marine debris. For example, trash in the streets can wash into sewers, storm drains, or inland rivers and streams when it rains and can be carried to oceans and coastal waters.
- People who go to the beach sometimes leave behind trash.
- Recreational and commercial fishermen sometimes lose or discard large fishing nets and lines in the ocean.
- Ships and recreational boats at sea sometimes intentionally or accidentally dump trash directly into the ocean. Trash from boats may be thrown, dropped, or blown overboard.

WHAT DOES MARINE DEBRIS DO TO THE ENVIRONMENT?

- Trash on the beach can be hamful
 to the health and safety of beach
 users. It also makes the beach look
 ugly and dirty. Dirty beaches
 discourage visitors and cause local
 beach communities to lose money
 from tourism or to spend money on
 cleanup efforts.
- Many types of animals, like seals, sea turtles, birds, fish, and crabs, can be wounded, strangled, or unable to swim if they consume or become entangled in marine debris.
- Marine animals can swallow marine debris causing suffocation or starvation. Sea birds have been known to swallow small plastic pieces (which look like fish eggs); and sea turtles have been known to swallow clear plastic bags (which look like jellyfish).



WHAT IS EPA DOING TO PREVENT MARINE DEBRIS?

- EPA and other stakeholders support the establishment and maintenance of the annual International Coastal Cleanup (ICC). It is an initiative of The Ocean Conservancy, a non-profit organization. The campaign currently involves 50 U.S. states and territories and 88 countries from around the world. The ICC is the largest volunteer environmental data-gathering effort and cleanup of coastal and underwater areas in the world. Thousands of participants learn the value of controlling marine debris. The ICC takes place on the third Saturday in September every year.
- EPA, along with other Federal agencies, helped to design the National Marine Debris Monitoring Program (NMDMP); EPA is supporting The Ocean Conservancy's implementation of this program. The NMDMP gathers scientific marine debris data to identify trends in the amounts of marine debris affecting the U.S. coastline and to determine the main sources of the debris.
- EPA scientists have conducted numerous studies to identify types of marine debris and their sources.
 EPA also focuses control efforts on specific sources such as street litter, storm water runoff, and industrial wastewater, and supports recycling programs.

HOW CAN I OBTAIN MORE INFORMATION?

- Visit our website at www.epa.gov/owow/oceans/debris .
- Contact the Oceans and Coastal Protection Division at 202-566-1200.









Office of Water
Office of Wetlands, Oceans, and Watersheds
1200 Pennsylvania Ave., N.W. (Mail Code 4504T), Washington, D.C. 20460
EPA-842-F-05-001i
October 2005





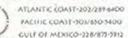
EACH PERSON'S SMALL EFFORTS ADD UP TO A BIG DIFFERENCE FOR FISH HABITAT

THANKS FOR REMEMBERING

- · Recycle good oil and filters, burners,
- . Keep trash from blaning merband!
- Use aboroside terrooms and pump out facilities:
- Use oil absorbent materials in sour biles; and for spill cleanup.
- · Korp determent and bilge cleaner our of the water
- · Whenever provible do reprin and painting away from the water
- · Annal bosting in stalling orners, eyes cittly there with submerger regarding.
- · Keep water down in diallow or near above areas to prevent crusion;
- Tell your friends and follow fishermen about the importance of fish habitat and the simple things they can do oversitar to protect it.

For local information, contact:

FOR FURTHER INFORMATION, CALL





SEPA



PROTECTING FISH HABITAT

A GUIDE FOR FISHERMEN AND BOATERS



THE IMPORTANCE OF PROTECTING FISH HABITAT

THE COAST

Anyone when year some on the water can appreciate the beam, 50000, and rishoes of our level and region. Whether falling not open or work, following not expecially in more with the heard of they and beamed following water.

More and more people are being dissons in the water. By the year 2010, more than 50% of the people in the U.S. are expected to list within 50 miles of this state. With the interesting people attack the people of the interesting people of the interesting people of the interesting model has any of the interesting provided the interesting in the first place. Even hunting intend activities that turns that from place. Even hunting intend activities that turns that the about titlly 100 the algorithms or line of important counted produces.

IMPORTANT FISH HABITAT

Emainer and perecipore warms are married liability for many impressant risk and shell fish spaces. Uniformmently, there are no district the reservision are such impaintly reposed to pulso in future sound as firstly. Even of one growth Albard, pollumina can large harmful trayans, expensive our interesting and large.

HOW SMALL IMPACTS ADD UP

One quart of engine or inplied an innervalises quality infocuwant will hill half of the exposed cycle forms. Nigative impacts are aggressed when description or shape are used to "time" these spills. These pollutions reduce the animate of oxygen in the wave. gills, and sodium the ability of scabards to may warm and dec

When interests severe is discharged order than thirties of or a pure-point oration, it can result in Insternal interest oration in countries in countries at 10 (100 times greater than that of treated seware, which incomply impairs the harmonishing of the life.

When week arching haded or myyed od, up to 5 moon of full centrystries and igall into the warr. Although were of the alternish in gas and closel fuel or squares repully, many mais straphoch remain third as the unite column. Mahighing these reliebints and split by the number of house in a long materia and the merchant of language or year can add by to the addition.

(A for a sware autocased with fishing or buying that can cause overse problems include any ling resir bulk print our also were. Serving, and spaling in warring themes, paints at actions into states or directly into the water. Busy quepetion and water can directly into the water, busy and an extension first travers.

WHAT YOU CAN DO

It is important for in the realist the impact of our continued than the real actions, and do when my can so minimize than Real on the least own will distribute this of in cast to the realist of the factors.



Huntington SWMP Appendix A A2g: EPA Fish Habitat Guide



Bring trash back to port for proper deposal



Property position by presents was any party inches and extraoliting base received at the party of the party o



Never discourge beaded or unimatied seways: was to use purpled.




Lise the smallest arrown of the least is the produced areast able. When up rather then tope off any changed manders.



Rooms used oil.



tice of eigenfund materials in your begaand for soll change. Person from enting drivegorits and begachancers; never pump them overboard.



FISHERMEN & BOATERS

PROTECTING FISH HABITAT

IT ALL ADDS UP

A-15

UNDERWAY:

Keep truth from blowing overhound bring it back to poor for proper disjoinal.

Arred basing in shiften waters, especially shoul with unbranged regeration.

fellow "no make" growings and heep wales down in shallow to meas shore areas so provent employs

News to the family confidence

Report and apply or defen violations to the

AT THE DOCK:

Royale was oil and filens, batteries and

the shoulds engrouse and print out zertion

Till your finali and fillow Ethermen about the

Minimize fish water degrand in marrie waters.

Encourage your matters to provide facilities for translating and det duck appale.

Who were provide, do repairs and painting or thy dock; heep juines and paint thips away from the water.

ON YOUR BOAT:

the oil abundens marchale in your hilps and for spill obsesses

Refrant from uning derrogens and hilps demon-

the the smallest morning of the least unic products around when desting.

the eartful when feelings can't any overflow with population absorbers materials.

Iterall as received about any your fact carles

When dong until repairs, earling or a repair, our corps



If you have a septic system...

Septic systems can provide long-term, effective treatment of household wastewater if properly designed, constructed, and maintained.

Things to keep in mind:

- Inspect your system (every 1 to 3 years) and pump your tank (as necessary, generally every 5 years).
- Use water efficiently.
- Don't dispose of household hazardous wastes in sinks and toilets.
- Plant only grass over and near your septic system. Roots from nearby trees or shrubs might clog and damage the drainfield.
- Don't drive or park vehicles on any part of your septic system. Doing so can compact the soil in your drainfield or damage pipes, tank, or other septic system components.

For more information, contact:

U.S. Environmental Protection Agency, www.epa.gov/owm/onsite

Not in My Septic System!

X Cloggers

diapers, cat litter, cigarette filters, coffee grounds, grease, feminine hygiene products, etc.

X Killers

household chemicals, gasoline, oil, pesticides, antifreeze, paint, etc.

If you're on a sanitary sewer system...

What you flush from your home affects the streams, lakes, and coastal waters in our community.

Don't pour household products such as cleansers, beauty products, medicine, auto fluids, paint, and lawn care products down the drain.

Wastewater treatment facilities are designed to treat organic materials, not hazardous chemicals.

Don't put excess household grease (meat fats, cooking oil, butter and margarine, etc.), diapers, condoms, and personal hygiene products down a drain or flush them.

These materials can clog pipes, and cause raw sewage to overflow in your home or yard, or in public areas.

Don't pour used motor oil down the drain.

Used motor oil can diminish the effectiveness of the treatment process and might allow contaminants to be discharged into local waterways.

When the wastewater flushed from your toilet or drained from your household sinks, washing machine, or dishwasher leaves your home, it flows through your community's sanitary sewer system to a wastewater treatment facility. The wastewater is treated by the wastewater treatment facility to reduce or remove

pollutants.

Flush Responsibly!

For more information, contact:

Huntington SWMP Appendix A

A2i: EPA Stormwater Crossword Challenge

Take the Stormwater Runoff Challenge

Across:

- 1) The area of land that drains into an estuary, lake, stream, or groundwater is known as a
- 4) The of speeding boats can erode shorelines.
- 51 Maintaining your tank will help to prevent bacters and nutrients from leaking into groundwater and surface waters
- Wetland plants act like a natural water removing harmful politicants from stormwater runoff.
- Leave your grass clippings on your to reduce the need for commercial fertilizers.
- A single quart of motor ____, if disposed of improperty, can pollute 2 million gallors of water.
- 10) Fertilizers and animal wastes contain that "feed" algae and other aquatic plants harmful to water quality.
- 121 Polluted runofffrom both rural and sources has a significant impact on water quality.
- 161 Storm don't always connect to sewage treatment plants, so runoff can flow directly to rivers, lakes, and coastel waters.
- 18) Follow directions carefully when applying on your lawn—more isn't always better.
- 19) Polluted runoff (also called source pollution) comes from 50 many places that it's hard to "pinpoint" a source.
- 20) Yard and vegetable food waste are suitable additions to a pile.

Down:

- Don't dump used motor oil into storm drains.

 it!
- of soil from barren land can cloud nearby streams.
- prevent flooding, improve water quality, and provide habitat for waterfowt, fish, and wildlife
- 5) Mailting 'Do Not Dump, Drains to Bay' on a some way to educate people about polluted runoff.
- 6) Excess sediment, nutrients, toxics, and pathogens are all types of runoff
- Polluted _____ Is the nation's # 1 water quality problem.
- 13) The cattail is one wetland _____ that helps purify poliuted runoff.
- 14) Too much ____ In water can harm aquatic life.
- Proper crop and animal management on nelps to control water poliution.
- impact development helps
 control stormwater pollution through
 conservation approaches and techniques.

Cholcos:

LOW

compost nonpoint sediment nutrients Sulsip septic nistb mote erosion Oll farms plant urban noifullion fertilizer wakes recycle filter watershed lawn runoff wetlands





United States Environmental Protection Agency For more information, please visit EPA's Polluted Runoff web site at www.epa.gov/nps

August 19, 2016

Pumpout Facilities

Cold Spring Harbor Powles Marine Agency, 74 Harbor Road VHF Channel 10

Huntington Harbor Mill Dam Marina, Mill Dam Road VHF Channel 9

> Halesite Marina, Route 110 VHF Channel 9

South Town Dock, Route 110, Halesite

Goldstar, West Shore Road VHF Channel 9

Knutson's West Marine, 41 East Shore Rd. VHF Channel 9, fee

> Huntington Yacht Club VHF Channel 68, Fee

Town of Huntington Mobile Pumpont Service See Below

Northport Harbor

Woodbine Marina, Woodbine Avenue VHF Channel 9

Seymour's Boatyard, Bayview Avenue VHF Channel 68, Fee

Brittania Yacht Club, Fort Salonga Road VHF Channel 9, Fee

Town of Huntington Mobile Pumpout Service

Operation Schedule*

Saturday, Sunday and observed holidays between the hours of 10 A.M. through 8 P.M.

- Huntington mobile pumpout vessel will only provide services (at no charge) to vessels at anchor or on moorings within the Greater Huntington Bay Complex.
- Boaters wishing to use the services of the Mobile Pumpout Vessel may initiate radio contact on VHF Channel 9 to hail the "Huntington Mobile Pumpout Service".
- The pumpout vessel will be available for boaters in slips between 8:00 A.M. and 10:00 A.M. during the same days, Huntington Harbor Only. A fee of \$5.00 is required for this service.

*The mobile pumpout service is unmaged by the Town of Huntington Department of Maritime Services. Pumpout stations will display this identification logo



Emergency Contacts

Huntington Harbor Master 631-351-3255, 3256 VHF Radio: Channels' 16 and 9

US Coast Guard 631-261-6868 VHF Radio: Channels' 16, 9, and 22A

For more information please check the following websites or call:

Town of Huntington Maritime Services Phone: (631) 351-3192 • Fax: (631) 351-3373 E-mail: maritime@town.huntington.ny.us http://town.huntington.ny.us/

> Cornell Cooperative Extension of Suffolk County www.cce.cornell.edu/suffolk



FRANK P. PETRONE - SUPERVISOR Marlene L. Budd - Councilwoman Mark A. Cuthbertson - Councilman Susan A. Berland - Councilwoman Mark A. Capodanno - Councilman

This project was funded through a Clean Vessel Act grant provided by the NYS Environmental Facilities Corp.



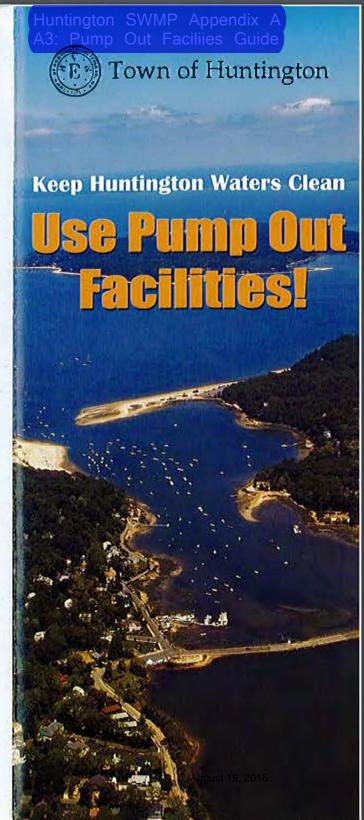






Cooperative Extension

Cornell Cooperative Extension in Suffelk County provides equal program and employment opportunities.



Greater Huntington-Northport Bay NO DISCHARGE ZONE


What is it?

A No Discharge Zone (NDZ) is a geographic area where discharge of sewage (black water), whether treated or not treated, is prohibited from all vessels. Huntington Town was the first to achieve this designation in the New York State Marine District.

Where is it?

The NDZ includes:

- Lower Huntington Bay, including Huntington and Lloyd Harbors
- Northport Bay
- Centerport Harbor
- Northport Harbor
- · Duck Island Harbor
- · Price Bend



Who Participates?

All vessels—charter boats, liveaboards, fishing boats, private vessels, commercial vessels, and other floatables are prohibited from dumping sewage within the NDZ boundaries.

How?

Boaters are required to remove portable waste from marine sanitation devices (MSDs) at vessel pumpout facilities.

- The Town of Huntington and private marine facilities provide pumpout stations to service MSDs convenient to all boaters.
- The town also provides a mobile sanitary waste pump-out vessel available to both resident and transient boaters.

Why?

- Sewage discharge from boaters may contain bacteria and viruses that can contaminate shellfish beds and swimming areas.
- Boaters are very aware of, and concerned about the health of our coastal waters and marine environment.



By following simple, sound environmental practices we can help keep our harbors and waterways clean and healthy.

- If you have an operable holding tank onboard (Type III MSD), simply use the pump-out services that are available in Cold Spring, Northport and Huntington Harbors.
- If you have a Type I or Type II MSD, place the unit's "Y-valve" or thru-hull sea-cock into the closed position and secure.
- Use shore-side facilities and pumpout facilities to remove vessel waste.
- · Install and use holding tanks.
- Examine the head for leaks, improper fittings and proper venting.
- Keep a portable toilet on board for use while in harbors.

A letter from Councilman Mark Cuthbertson

Dear Neighbor:

Thank you for choosing a natural approach to lawn care and for displaying this flag which is sponsored by the Town of Huntington and is a gift from the Huntington Breast Cancer Action Coalition.

This new effort to involve individual homeowners expands upon the work of Supervisor Frank Petrone, who, with the support of Councilman Steve Israel, Councilwoman Susan J. Scarpati-Reilly and Councilwoman Marlene L. Budd, has been working toward making the town-owned golf courses toxic/chemical free.

More and more evidence points to the excessive use of toxic pesticides as contributing to the high rates of cancer and other diseases as we grapple with the huge questions of causes and cures, we know that we can take small and steadysteps in the right direction. Eliminating toxic pesticide from your own lawn is one such step. And when you display the "I'm Fed Naturally" flag, you'll be encouraging your neighbors od othesame.

Sincerely,

MARK CUTHBERTSON,

Councilman

Huntington SWMP Appendix A A4: Pink Flag Program

A Gift From:



Has Been Sponsored By:



Frank P. Petrone, Supervisor
Steve Israel, Councilman
Susan J. Scarpati-Reilly, Councilwoman
Marlene L. Budd, Councilwoman
Mark Cuthbertson, Councilman

Huntington Breast Cancer Action Coalition

Welcome to the "I'm Fed Naturally" Flag Campaign



Question: What are these pink flags all about?

A message from:

Huntington Breast Cancer Action Coalition (HBCAC)

As we begin to understand more about chemicals, our environment and our health, we can choose to err on the side of caution. One such choice is to stop applying toxic pesticides on our property.

These flags are for people like you who have decided to approach their partnership with the eco-system in a more natural way. By using the precautionary principle, we are participating in an intervention and prevention program to promote breast health for our family and our community.

Some people have come to the conclusion that toxic pesticides on lawns are like toxic drugs in our bodies... in the long run they actually weaken the body.

We are learning that with a "well balanced" healthy soil, nature can take care of itself. By using organic methods, you can prevent weeds, crab grass and brown spots. The closer the soil is to its natural state, the less toxic pesticides will be needed.

BY ELIMINATING THE USE OF TOXIC PESTICIDES, YOU CAN PROTECT YOUR:

HEALTH

CHILDREN

PETS AND WILDLIFE

DRINKING WATER

NATURAL RESOURCES

WHY ARE TOXIC PESTICIDES HARMFUL?

Toxic pesticides are designed to KILL living things.

Toxic pesticides end up in the groundwater
-YOUR DRINKING WATER-

Toxic pesticides are being studied in connection with:

- · the rise of breast cancer and all other cancers
- interference with the development of the nervous systems of children
- · links to childhood Leukemia

(Sources: Cornell Extension of Nassau, Suffolk, Westchester Counties; Adelphi University; NYS Attorney General; U.S. FPA)

Learn How to Landscape NATURALLY

For more information about safe organic landscape care, please call the Huntington Breast Cancer Action Coalition - 547-1518 B1: STOP Program

SAFELY DISPOSE OF HOUSEHOLD HAZARDOUS WASTE AT THE TOWN'S STOP* FACILITY

*Stop Throwing Out Pollutants!

Town residents can ensure the continued health and safety of our drinking water and the environment by bringing their hazardous household wastes to the Town's STOP Facility. The STOP Facility is located at the Town Recycling Center: This STOP Facility Accepts Hazardous Material from 9:00 a.m. – 3:00 p.m.

641 New York Avenue, Huntington (¼ mile north of Big H Shopping Center) Hours: Tuesday – Saturday 9:00 a.m. – 3:00 p.m.

When bringing hazardous waste to the STOP Facility:

- Bring waste in its original container if possible.
 Secure items for transport.
- Bring a maximum of 5 gallons of hazardous waste per person per day.
- Do not leave waste in a hot, unventilated vehicle for long periods of time.
- Do not smoke near chemical products.

If you have any further questions or concerns, call 631–427-6377 or visit:

www.HuntingtonNY.gov/STOP

ITEMS ACCEPTED AT STOP FACILITY Acids Fertilizer Paint Thinner Aerosol Cans Flammable Photo Chemicals Ammonia Liquids Solvents Antifreeze Flares Spot Removers Bleach Fluorescent Pool Chemicals Bug & Rodent Lamos Thermometers Killers Household Thermostats Car Batteries Batteries Vamish Chemistry Sets Waste Oil Kerosene Degreasers Lacquer Weed Killers Disinfectants Mercury Wood Oil Based Paint Drain Cleaner Preservatives Oven Cleaners Paint Stripper

ITEMS NOT ACCEPTED AT STOP FACILITY*

Ammunition Fireworks Regular Garbage
Biological Waste Infectious Waste Smoke Detectors
Explosives Medical Waste Syringes
Fire Extinguishers Radioactive Unlabeled
Materials Materials

*Call the New York State Department of Environmental Conservation (NYS DEC) at 631–444-0375 for proper disposal info